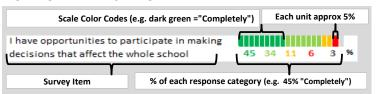
ALCOTT ES

MY VOICE, MY SCHOOL Parent/Guardian Survey 2015 Report

HOW TO READ THIS REPORT



MEASURE SCORES

Scores are calculated by aggregating the response items in that measure, giving more weight to those reponse items that are harder to agree with.

• Because schools are compared to other schools in the district, performance may be labeled "weak" despite having a majority of positive responses to individual items.



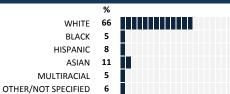
0-19 VERY WEAK

RESPONSE RATE

My School's Response Rate 48%

- Results not reported for schools with a response rate less than 30%.
- · Response rate estimated by dividing the school's April 2015 enrollment by total number of children parents report having at the school.

SURVEYED PARENT RACE



SCHOOL RECOMMENDATION

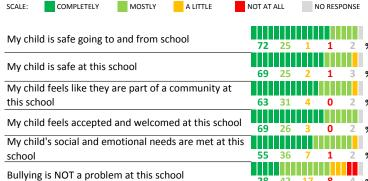
How likely are parents to recommend this school, on a scale of 1 to 10?

My School's Average Score

9.1

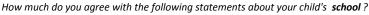
SCHOOL SAFETY

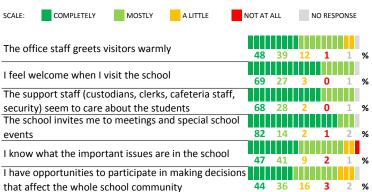
How much do you agree with the following statements about your child's school?



SCHOOL COMMUNITY

My School's Score	56	NEUTRAL
-------------------	----	---------

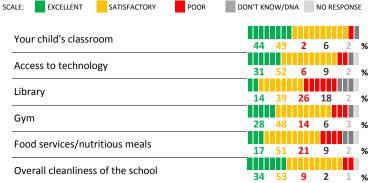




QUALITY OF FACILITIES

My School's Score	0	VERY WEAK
-------------------	---	-----------

How would you rate the quality of the following facilities at your school?



PARENT-TEACHER PARTNERSHIP

The teacher(s) provides suggestions for how to

My School's Score	32	WEAK

The teacher(s) respects me The teacher(s) does his or her best to help my child learn The teacher(s) always has my child's best interest in mind The teacher(s) always has my child's best interest in mind The teacher(s) always has my child's best interest in mind
The teacher(s) does his or her best to help my child learn 72 24 2 2 1 % The teacher(s) always has my child's best interest in
learn 72 24 2 2 1 % The teacher(s) always has my child's best interest in
The teacher(s) always has my child's best interest in
mind 71 23 4 1 0 %
I am comfortable sharing my concerns with this
teacher(s) 76 17 3 3 1 %
My child can learn a lot from this teacher(s) 73 21 4 2 1 %
My child will be more successful as an adult because
of this teacher(s) 59 33 6 2 1 %
The teacher(s) let me know what they are working
on in class 62 23 11 3 1 %
The teacher(s) contacts me personally to discuss my
child (strengths, weaknesses) 53 21 13 12 1 %

ADDITIONAL ITEMS

How much do you agree with the following statements?

	SCALE:	COMPLETELY	MOSTLY	A LITTLE		NOT AT A	LL	NO	RESPO	ONSE	
,											
I'm happy with my child's summer learning											
opportunities.					31 3	4 1	L5 <u>9</u>	9 1	1	%	
	I feel like	grading practic	es in this sch	ool are fair		44 4	2	6 3	IIII <mark>.</mark> L	7	%
	The child	Iren at this scho	ol respect the	school sta	ff	58 3	5			4	0/
•	School ID -	609774	Network	c - Network	4	30 3		5 (,		70



support my child in school